


18TQ035S 18TQ045S

Technical Data Data Sheet N2261, Rev. A



18TQ035S 18TQ045S SCHOTTKY RECTIFIER



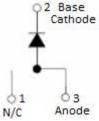
Features

- 150 °C T_J operation
- Low forward voltage drop
- High purity, high temperature epoxy encapsulation for enhanced mechanical strength and moisture resistance
- High frequency operation
- Guard ring for enhanced ruggedness and long term reliability
- **Terminals finish: 100% Pure Tin**
- This is a Pb Free Device
- All SMC parts are traceable to the wafer lot
- Additional testing can be offered upon request

Applications

- Switching power supply
- Converters •
- **Free-Wheeling diodes**
- **Reverse battery protection**
- Center tap configuration

Circuit Diagram



Maximum Ratings:

Characteristics	Symbol	Condition	Max.	Units
Peak Repetitive Reverse Voltage Working Peak Reverse Voltage DC Blocking Voltage	V _{RRM} V _{RWM} V _R	-	18TQ035S(35) 18TQ045S(45)	V
Average Rectified Forward Current	I _{F (AV)}	50% duty cycle @Tc=105°C, rectangular wave form	18	А
Peak One Cycle Non-Repetitive Surge Current	I _{FSM}	8.3ms, Half Sine pulse	390	А

Electrical Characteristics:

Characteristics	Symbol	Condition	Тур.	Max.	Units
Forward Voltage Drop*	V _{F1}	@ 5A, Pulse, T _J = 25 °C	0.41	0.50	V
	V _{F2}	@ 18A, Pulse, TJ = 25 °C	0.50	0.60	V
Reverse Current at DC condition*	I _{R1}	$@V_R = rated V_{R_{,i}} T_J = 25 \ ^{\circ}C$	0.08	2.5	mA
	I _{R2}	$@V_R = rated V_{R,} T_J = 125 \ ^{\circ}C$	15	30	mA
Junction Capacitance	Ст	@V _R = 5V, T _C = 25 °C f _{SIG} = 1MHz	680	1400	pF
Voltage Rate of Change	dv/dt	-	-	10,000	V/μs

* Pulse width < 300 µs, duty cycle < 2%

China	-	Germany	-	Korea	-	Singapore	-	United States •

- http://www.smc-diodes.com
 sales@ smc-diodes.com



Technical Data Data Sheet N2261, Rev. A

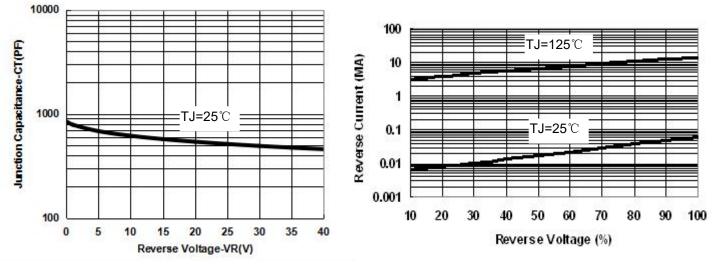


RoHS 🗭

Thermal-Mechanical Specifications:

Characteristics	Symbol	Condition	Specification	Units	
Junction Temperature	TJ	-	-55 to +150	°C	
Storage Temperature	T _{stg}	-	-55 to +150	°C	
Typical Thermal Resistance Junction to Case	Rejc	DC operation	6	°C/W	
Approximate Weight	wt	-	1.85	g	
Case Style	D ² PAK				





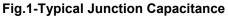


Fig.2-Typical Reverse Characteristics

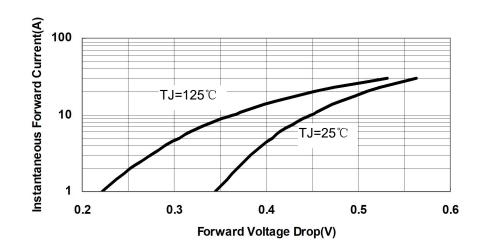
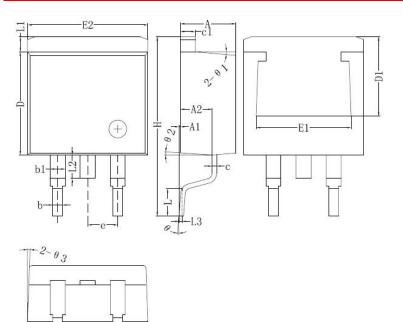


Fig.3-Typical Instantaneous Forward Voltage Characteristics



Technical Data Data Sheet N2261, Rev. A

Mechanical Dimensions D²PAK



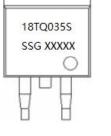
Symbol	Dimensions in millimeters				
	Min.	Typical	Max.		
Α	4.47	4.70	4.85		
A1	0	0.10	0.25		
A2	2.59	2.69	2.89		
b	0.71	0.81	0.96		
b1	1.17	1.27	1.37		
С	0.31	0.38	0.61		
c1	1.17	1.27	1.37		
D	8.50	8.70	8.90		
D1	6.40				
E	10.01	10.16	10.31		
E1	7.6				
E2	9.98	10.08	10.31		
е		2.54			
Н	14.6	15.1	15.6		
L	2.00	2.30	2.74		
L1	1.12	1.27	1.42		
L2	1.30		2.20		
L3		0.25BSC			
е	0	-	8°		
e1		5°			
e2		4 °			
e3		4 °			

Ordering Information

Device	Package	Shipping
18TQ035S 18TQ045S	D ² PAK	800pcs / reel

For information on tape and reel specifications, including part orientation and tape sizes, please refer to our tape and reel packaging specification.

Marking Diagram



Where XXXXX is YYWWL

18

TQ 35/45

S

SSG

ΥY

WW

L

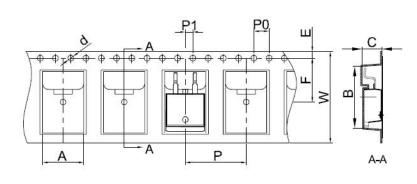
- = Forward Current (18A)
- = Device Type = Reverse Voltage(45V)
- = Package type
- = SSG

= Year

= Week = Lot Number

Cautions: Molding resin Epoxy resin UL:94V-0

Carrier Tape Specification D²PAK



SYMBOL	Millimeters				
STWIDOL	Min.	Max.			
A	10.70	10.90			
В	16.03	16.23			
С	5.11	5.31			
d	1.45	1.65			
E	1.65	1.85			
F	11.40	11.60			
P0	3.90	4.10			
Р	15.90	16.10			
P1	1.90	2.10			
W	23.90	24.30			

• China - Germany - Korea - Singapore - United States •

http://www.smc-diodes.com
 sales@ smc-diodes.com

RoHS 🗭





Technical Data Data Sheet N2261, Rev. A



DISCLAIMER:

1- The information given herein, including the specifications and dimensions, is subject to change without prior notice to improve product characteristics. Before ordering, purchasers are advised to contact the SMC Diode Solutions sales department for the latest version of the datasheet(s).

2- In cases where extremely high reliability is required (such as use in nuclear power control, aerospace and aviation, traffic equipment, medical equipment, and safety equipment), safety should be ensured by using semiconductor devices that feature assured safety or by means of users' fail-safe precautions or other arrangement.

3- In no event shall SMC Diode Solutions be liable for any damages that may result from an accident or any other cause during operation of the user's units according to the datasheet(s). SMC Diode Solution assumes no responsibility for any intellectual property claims or any other problems that may result from applications of information, products or circuits described in the datasheets.

4- In no event shall SMC Diode Solutions be liable for any failure in a semiconductor device or any secondary damage resulting from use at a value exceeding the absolute maximum rating.

5- No license is granted by the datasheet(s) under any patents or other rights of any third party or SMC Diode Solutions.

6- The datasheet(s) may not be reproduced or duplicated, in any form, in whole or part, without the expressed written permission of SMC Diode Solutions.

7- The products (technologies) described in the datasheet(s) are not to be provided to any party whose purpose in their application will hinder maintenance of international peace and safety nor are they to be applied to that purpose by their direct purchasers or any third party. When exporting these products (technologies), the necessary procedures are to be taken in accordance with related laws and regulations.